DOORS & WINDOWS

Technical Manual.





REVISION 1.5



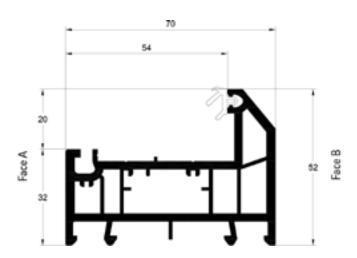
Our technical manual covers everything you need to know about the Rehau windows and doors we fabricate, from profile charts and colour options, through to lock mechanisms and handles

CONTENTS

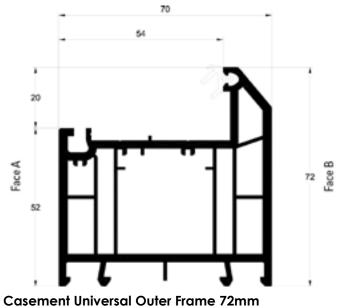
- Profile Charts
- Profile Colours >
- Hardware Colours >
- Performance- WER's 🕨
 - U-values 🕨
 - Window Locks 🕨
 - Window Handles 🕨
 - Window Hinges 🕨
 - Door Locks 🕨
 - Door Handles 🕨
 - Door Hinges 🕨
 - Door Cylinders >
 - Door Thresholds 🕨
 - Door Furniture 🕨



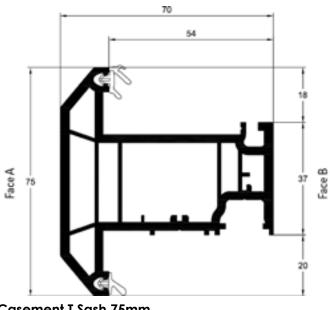






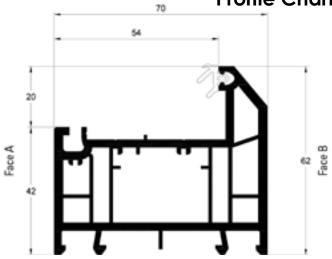


Art.546836

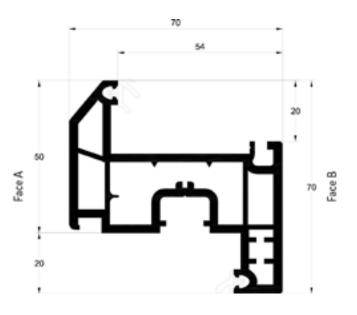


Casement T Sash 75mm Art.546856

Face A & Face B used to identify foiled face



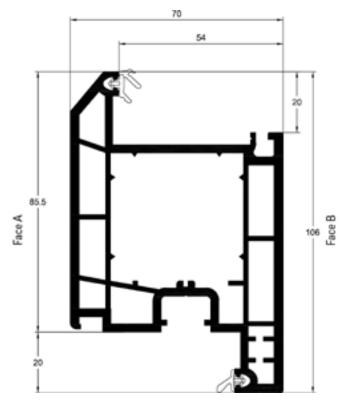
Casement Intermediate Outer Frame 62mm Art.546826



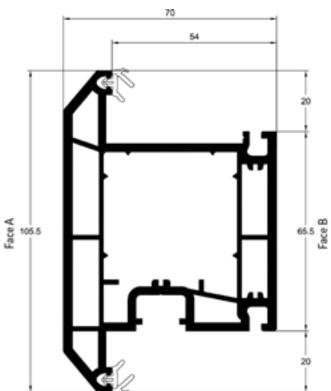
Tilt and Turn Sash 70mm Art.546776



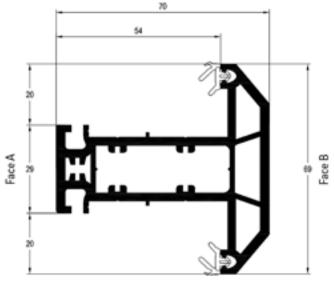




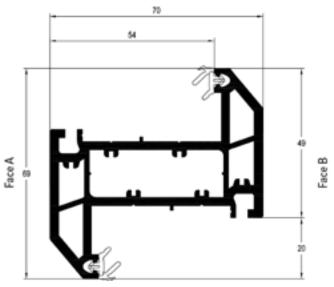
Door Z Sash 105.5mm Art.546625



Door T Sash / Midrail 105.5mm Art.546635



Slim Transom / Mullion T 69mm Art.546085

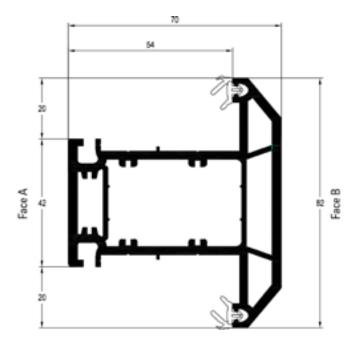


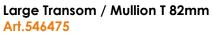
Slim Transom / Mullion Z 69mm Art.546095



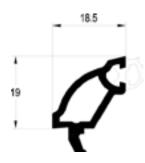








Beads

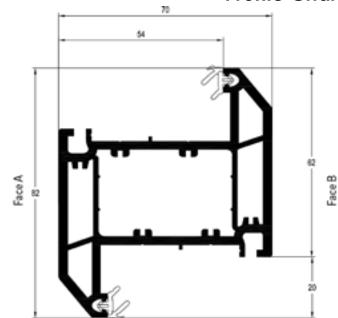


Co-extruded Glazing Bead 18.5 For 28mm sealed units Art.546572

Repair Gaskets







Large Transom / Mullion Z 82mm Art.546465



Co-extruded Glazing Bead 10.5 For 36mm sealed unit Art.503721



Universal closing Gasket for IG Profiles Art.506150

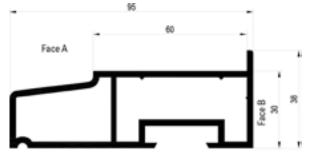
Face A & Face B used to identify foiled face



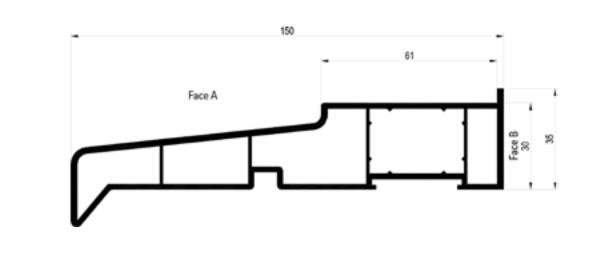




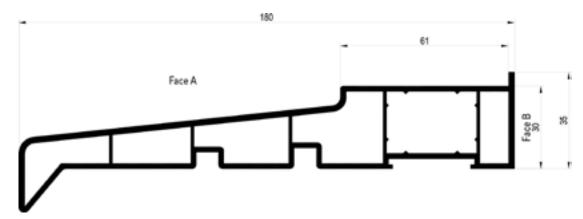




95 Cill Art.546360 Reinforcement 50 x 15

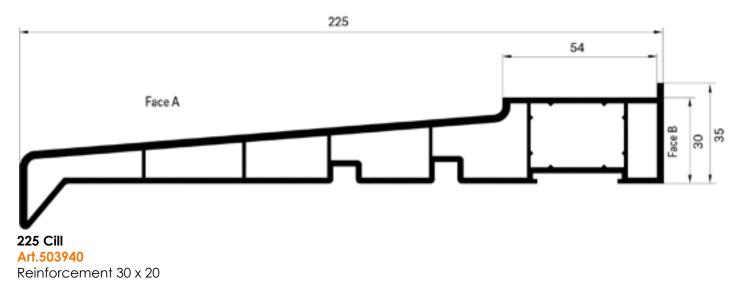






180 Cill

Art.246340 Reinforcement 30 x 20



Face A & Face B used to identify foiled face

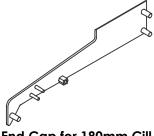




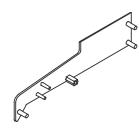
Cill End Caps



End Cap for 95mm Cill Art.334665



End Cap for 180mm Cill Art.246410



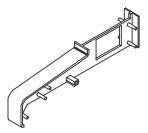
End Cap for 150mm Cill Art.246400



Cill Couplers



500

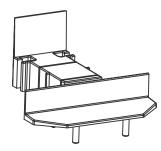


90[°] Coupler for 150mm Cill Art.237571

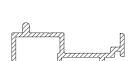
135[°] Coupler for 150mm Cill Art.237551

180[°] In-Line Coupler for 150mm Cill Art.237561

French Door



Dummy Mullion Endcap Art.200574



French Door Spacer

Art.200367

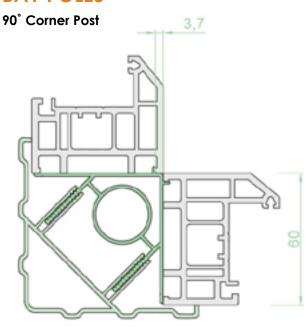
French Window Spacer Art.200131







BAY POLES



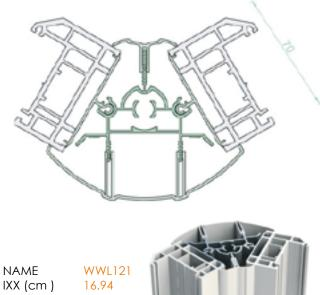
WWL142 NAME IXX (cm) 7.68 IYY (cm) 16.88 DEDUCTION 0mm JACK-ABLE JACK-18



Load Bearing Capped at 2 Tonnes up to2100mm

Variable

Covering angles 90°-126°

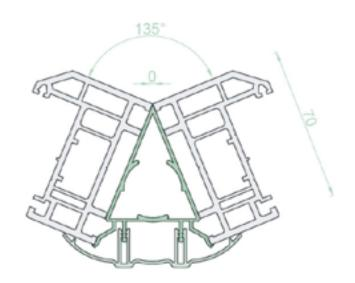


IXX (cm) IYY (cm) 10.16 DEDUCTION Varies JACK-ABLE JACK-12



Load Bearing Capped at 2 Tonnes up to2100mm

Fixed 135°



NAME 482137 20.97 IXX (cm) IYY (cm) 15.52 DEDUCTION JACK-ABLE JACK-17

10mm Per Frame

Load Bearing Capped at 2 Tonnes up to 2400mm

Variable Covering angles 135°-160°

NAME 482024 IXX (cm) 6.59 IYY (cm) 2.98 DEDUCTION Varies JACK-ABLE JACK-2



Load Bearing Capped at 2 Tonnes upto 1200mm 1500mm 1.6 Tonnes 1800mm 1.3 Tonnes 2100mm 0.9 Tonnes 2400mm 0.7 Tonnes







Frame Couplers

1.5mm Coupler PVC-U

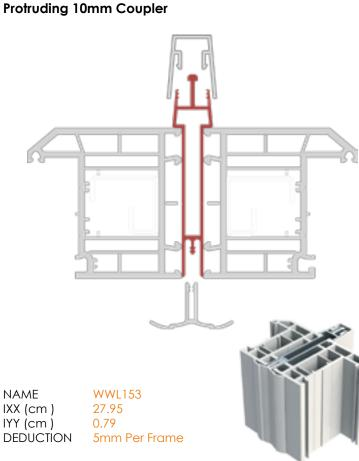
Flush 10mm Coupler

WWL150 9.97

5mm Per Frame

0.40









NAME

IXX (cm)

IYY (cm)

WWL106

24.5

2.4

DEDUCTION 10mm Per Frame





Back to Contents





Chrome



Gold



Black



White



Satin



Performance- WER's U-values

Standard Reinforcing

Outer Pane

4mm Clear Easy Clean
4mm Clear Float
4mm Pilkington Self Clean
6.8mm Laminated
4mm Clear Easy Clean
4mm Clear Float
4mm Pilkington Self Clean
6.8mm Laminated
4mm Clear Easy Clean
4mm Clear Float
4mm Pilkington Self Clean
6.8mm Laminated

4mm Clear Easy Clean44mm Clear Float44mm Pilkington Self Clean46.8mm Laminated44mm Clear Easy Clean44mm Clear Float44mm Pilkington Self Clean46.8mm Laminated44mm Clear Float44mm Clear Float4

4mm Float Thermabar Argon 4mm Thermaglass Thermabar Argon 4mm Clear Low E Thermobar Argon 4mm Toughened Thermaglass Thermobar Argon 4mm Float Thermabar Argon 4mm Thermaglass Thermabar Argon 4mm Clear Low E Thermobar Argon 4mm Toughened Thermaglass Thermobar Argon 4mm Float Thermabar Argon 4mm Thermaglass Thermabar Argon 4mm Clear Low E Thermobar Argon 4mm Toughened Thermaglass Thermobar Argon 4mm Float Ali Spacer Araon

Spacer

Fill

Inner Pane

4mm Float	Ali Spacer	Argon
4mm Thermaglass	Ali Spacer	Argon
4mm Clear Low E	Ali Spacer	Argon
4mm Toughened Thermaglass	Ali Spacer	Argon
4mm Float	Ali Spacer	Argon
4mm Thermaglass	Ali Spacer	Argon
4mm Clear Low E	Ali Spacer	Argon
4mm Toughened Thermaglass	Ali Spacer	Argon
4mm Float	Ali Spacer	Argon
4mm Thermaglass	Ali Spacer	Argon
4mm Clear Low E	Ali Spacer	Argon
4mm Toughened Thermaglass	Ali Spacer	Argon

Full Reinforcing





Maco Mach II Shootbolt Espagnolette



By engaging two central mushroom cams either side of a single striker plate, when the locking point is put under load during an attempted break in, the load is dispersed evenly on the striker plate which prevents it from twisting and stops the locking points from disengaging

- Secure steel cover plate.
- Improved screw positions so that they pick up the reinforcing.
- Small routing detail maintains strength in the profile.
- 19 mm cam travel ensures maximum engagement into the striker plate.
- Sintered steel spindle follower and drive wheels ensure strength and durability.
- 500 hours salt spray corrosion resistance.
- Manufactured under BS ISO 9001

Night Vent

striker plates incorporate a night vent position to allow airflow into occupied rooms. For security reasons it is not recommended that windows are left in the night vent position when the house is unoccupied.





All mushroom cams are adjustable for compression by plus or minus 1 mm.

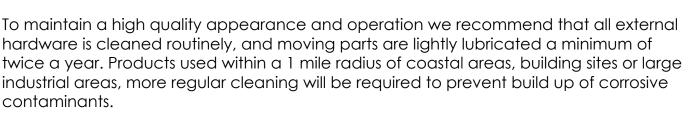


Casement Window Handle

Our Quantum MK3 Inline Window Handle features an ergonomic design that ensures maximum hand clearance in operation. Part of our perfectly suited range of window and door hardware, making Quantum the perfect choice for all casement windows. With a 10 year mechanical & surface guarantee our handles are both durable and reliable.



- Elegant ergonomic design with superior aesthetics
- Designed to give maximum clearance in operation
- Part of the fully suited Quantum Range
- Clip fit screw covercaps
- Push to open / Key lockable
- Non-locking green button version available
- Supplied with screws, key & non-locking inserts
- 10 Year mechanical & surface finish guarantee
- Coating tested to BS.EN: 2007 Grade 4





Back to Contents





Tilt and Turn Window Handle

Our Tilt & Turn handle can accommodate both tilt first and turn first applications. This handle features an attractive design and comes with a 10 year guarantee.



- Part of the fully suited Quantum Range
- Push to open / Key lockable
- Supplied with screws, key & non-locking inserts •
- 10 Year mechanical & surface finish guarantee •
- **BBA** Approved
- Coating tested to BS.EN: 2007 Grade 4 •

To maintain a high quality appearance and operation we recommend that all external hardware is cleaned routinely, and moving parts are lightly lubricated a minimum of twice a year. Products used within a 1 mile radius of coastal areas, building sites or large industrial areas, more regular cleaning will be required to prevent build up of corrosive contaminants.









Back to Contents





Our friction stays offer improved security and weather sealing through the use of a nylon reduced friction end cap. These stays have been designed to offer smooth closure and higher performance for window applications of all sizes.

- Available in 6", 8", 10", 12", 16", 20" and 24" for top hung applications and 8", 12" and 16" for side hung applications.
- Cycle tested with normal operation after 25,000 cycles.
- BBA tested in accordance with BS6375-2:1987, BS6375-2:2009 and BSEN13126-6:2008.

Fire Escape / Easy Clean Hinge

Available in

Ferretic steel (normal conditions) and Austenitic steel (coastal/high humidity areas)



- Cycle tested with normal operation after 25,000 cycles in accordance with BSEN1191:2012 (Exceeded class 3).
- Initial opening similar to Standard Side Hung Friction Stay.
- Full opening to 85° providing clear egress in excess of 500mm on a 600mm wide vent.
- Easy to operate thumb catches allow the vent to slide to the Easy Clean position giving between 100 and 250mm clear opening.
- Closing the window fully and re opening will automatically reset the window back to egress position.

Please observe BS8213 Part1:1991 Code of practice for safety in use and during cleaning





Back to Contents

Restricted Opening Hinge

Available in Ferretic steel (normal conditions) and Austenitic steel (coastal/high humidity areas)

Our restrictor stay employ a simple built in child resistant catch, which limits the opening. Opening the window fully is a quick and easy operation for an adult using two hands.




- The child resistant catch limits the opening to 100mm maximum when restricted.
- Tested to BS6375 2009 to withstand a force of 600N when opened to its restricted position.
- Built in quick release levers allow windows to be fully opened for easy cleaning conforming to BS8213-1:2004.
- The restrictor catch automatically resets when the window is closed.
- Available in 12", 16", 20" and 24" for top hung applications and 12", and 16" side hung applications.
- Cost effective alternative to additional restrictor mechanisms.
- Widely used by many social housing specifiers and fabricators.
- Suitable for BS7415 kite marked windows and all local authority.
- CE mark tested and conformance to BSEN 14351-1:2006 on Upvc windows.
- Cycle tested in accordance with BSEN1191:2000 with normal operation after 25,000 cycles.
- BBA tested in accordance with BS6375-2:1987, BS6375-2:2009 and BSEN13126-6:2008.

Please observe BS8213 Part1:1991 Code of practice for safety in use and during cleaning





Resi and French Door Locking Mechanism



Our high security door locking mechanism is PAS24 capable, Document Q compliant and registered under Secured by Design licence.

- One piece keep
- 3 opposing steel hooks and two steel anti lift bolts
- Four roller cams
- Easily reversible latch as standard
- Latch hold back snib on lock faceplate
- 10 year guarantee
- Anti-drill plate for extra security

Our door locks have an attractive silver finish and is also corrosion resistant to neutral salt spray in excess of BSEN1670 Grade 4, giving peace of mind to hard pressed fabricators and consumers.



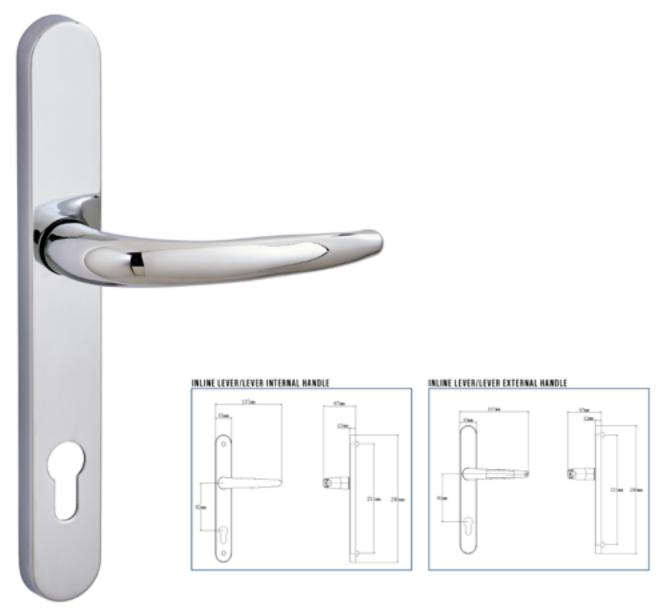
Police Preferred Secured by Design Accreditation PASS 24 Requires: PAS24 security plates (pack of 3)





Door Handles

Designed with both functionality and aesthetics in mind, our premium Quantum MK2 Long Back Plate door handles are fully suited with the door and window furniture from the same range, delivering a consistent high quality & stylish look .



Fixed spring assisted, guaranteeing horizontal handle return after every operation

10 Year mechanical guarantee

10 Year surface guarantee on powder coated finishes 5 Year surface guarantee on plated finishes Coating tested to BS.EN: 2007 Grade 5

To maintain a high quality appearance and operation we recommend that all external hardware is cleaned routinely, and moving parts are lightly lubricated a minimum of twice a year. Products used within a 1 mile radius of coastal areas, building sites or large industrial areas, more regular cleaning will be required to prevent build up of corrosive contaminants.







The Patriot Plus high security door hinge offers a slim, unobtrusive appearance with an improved clearance for plaster line and finishing. Easy, accurate and independent 3D adjustment means no visible gap during height adjustment, giving better aesthetics and stability. It is supplied pre-assembled and ready to fit, dramatically speeding up the fitting process.



- Slim and unobtrusive appearance
- PAS 24 accredited as part of a door assembly
- Fitter and installer friendly
- Patented anti-lift feature
- Additional location pins to reduce twist
- Full 3D adjustment
- Vertical adjustment with no gap created between flag and base
- Non handed
- Slim frame plate
- No visible fixings
- Guarantee* 10 years mechanical and Class 4 corrosion resistance

Product Material Specifications:

- Zinc alloy
- Stainless Steel Grade 430
- Plastic GF Nylon, UV stabilised ABS and Acetal

Testing:

- Conforms to EN1191 tested to 100,000 cycles
- Corrosion tested to Grade 4
- PAS 24 accredited as part of a door assembly

Adjustment:

Height: +8mm Compression: +/- 1.5mm Lateral: +/- 6mm

Maximum Weight Carrying Capacity: 3 hinges carry 80KG





Hinge Adjustment

Compression Adjustment

+/- 1.5mm 4mm Allen Key



Rotate the Allen Key Clockwise or Anti-Clockwise to give the required compression setting Ensure compression is evenly distributed across all hinges Note: In rotation positive "click" positions are felt - (2 in each direction from the central position)



Rotate the Allen Key Clockwise give the required height setting Ensure that the weight of the door is evenly distributed across all hinges

Lateral Adjustment

+ 8mm - 0

+/- 6mm 5mm Allen Key



Rotate the Allen Key Clockwise or Anti-Clockwise to give the required lateral setting Ensure even distributed across all hinges



Back to Contents



Hinge- Removing the door






Open the door to access the Cover Retaining Screws. These are self retaining screws therefore to release the cover the screws must be completely unscrewed however the screws do not come out.

Pull the cover out towards the centre of the door. On release a click will be heard. If the cover does not open by hand a screw driver can be used behind the knuckle to gently assist opening. Repeat stages 1 and 2.



Lift off the door.

Hinge- Removing the Hinge body



RInsert a flat end screw driver into the slot found behind the pivot pin. The screw driver must be inserted under the leaf spring in order to lift the leaf spring up (i.e. away from the door frame).



Insert a 4mm Allen Key into the Hex Slot in the bottom of the Pivot Pin. Ensuring that the Screw Driver remains in place, tap the Allen Key into the Pin until the Hinge Body starts to slide off the Frame Mount.



Once the Hinge Body starts to separate from the Frame Mount it will slide off easily.







Available in nickel-plated or polished brass finishes, Kenrick's standard six-pin cylinders feature stainless steel springs on a brass body, and come with three keys as standard. The cylinders are available in any 5mm increment between 60mm and 110mm, making them a highly adaptable fit for a wide range of products.


Features and Specifications:

- Corrosion Resistance Grade C when tested to EN1670:1998
- Tested to 100,000 cycles
- Thumb turn available for all cylinder sizes
- Available as paired alike
- 10-year mechanical guarantee
- Tested to British Standard BSEN 1303:2005





3 Star Cylinder Upgrade Option



British Kitemark TS007:2014 +A2:2018 3 Star rated Lock (KM 586153) Complies with BS EN 1303:2015, Pas24:2016 and BS3621:2017 SS312 Sold Secure Diamond Grade Master Locksmith Association General Vulnerability approved Secure By Design Accredited 6 pins 10 Anti Drill Pins 3 Keys per cylinder

Snap secure patented technology







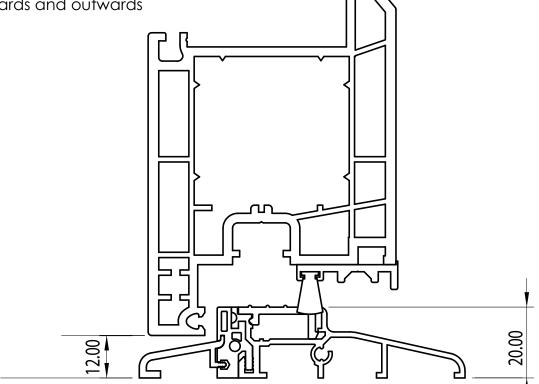


Inward and Outward Opening Doors

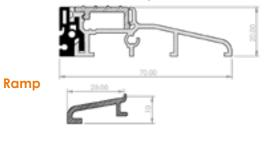
The threshold offers a long lifespan, as they have been designed using a combination of aluminium and PVCu for the durability to withstand the day to day use expected with residential doors.

Features and Specifications:

- 20mm Overall Height •
- Part M compliant
- BS 6375
- Weather tested to 250 Pascals
- 10-year mechanical guarantee •
- Inwards and outwards



Full Threshold Assembly



157

Ramp End Caps



Cover caps for Ramp nd Caps









52

Weather Bar





Slimline Letterplate



Outward facing brushes create the Anti-Vandal feature as it prevents vandals from placing unwanted items into the cavity Outwards facing brushes also means better draught proofing and makes it easier to post letters through.

180 degree opening flap means the flap will not snap off when opened too far. Matt finished plastic frame conceals any scratches.

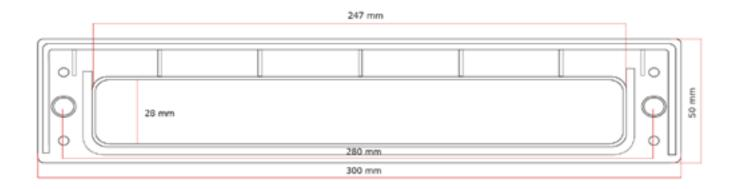
Blind bolts to the exterior of the letterplate prevents the outer frame being unscrewed from the door externally.

An internal water seal prevents water getting into the door or panel, and stops letters getting wet.

Ultra-flexible springs can withstand the letterbox lap opening thousands of times without breaking.

Features:

- Lifetime Coating Guarantee
- Fits doors 40-80mm in thickness









WINDOWS & DOORS For Low Maintenance Homes.

Partnership Way, Shadsworth Business Park, Blackburn, BB1 2QP