

walls extended up in new blockwork with rendered walls - sandstone coping 400 x 50mm to wall head and toughened glass screen to wall top Proposed Gable Elevation - (Fire Escape stair omitted for clarity)

existing mono pitch slate roof

only of basement

basement access - existing door

and frame refurbished - repair works

Rear Elevation to car park

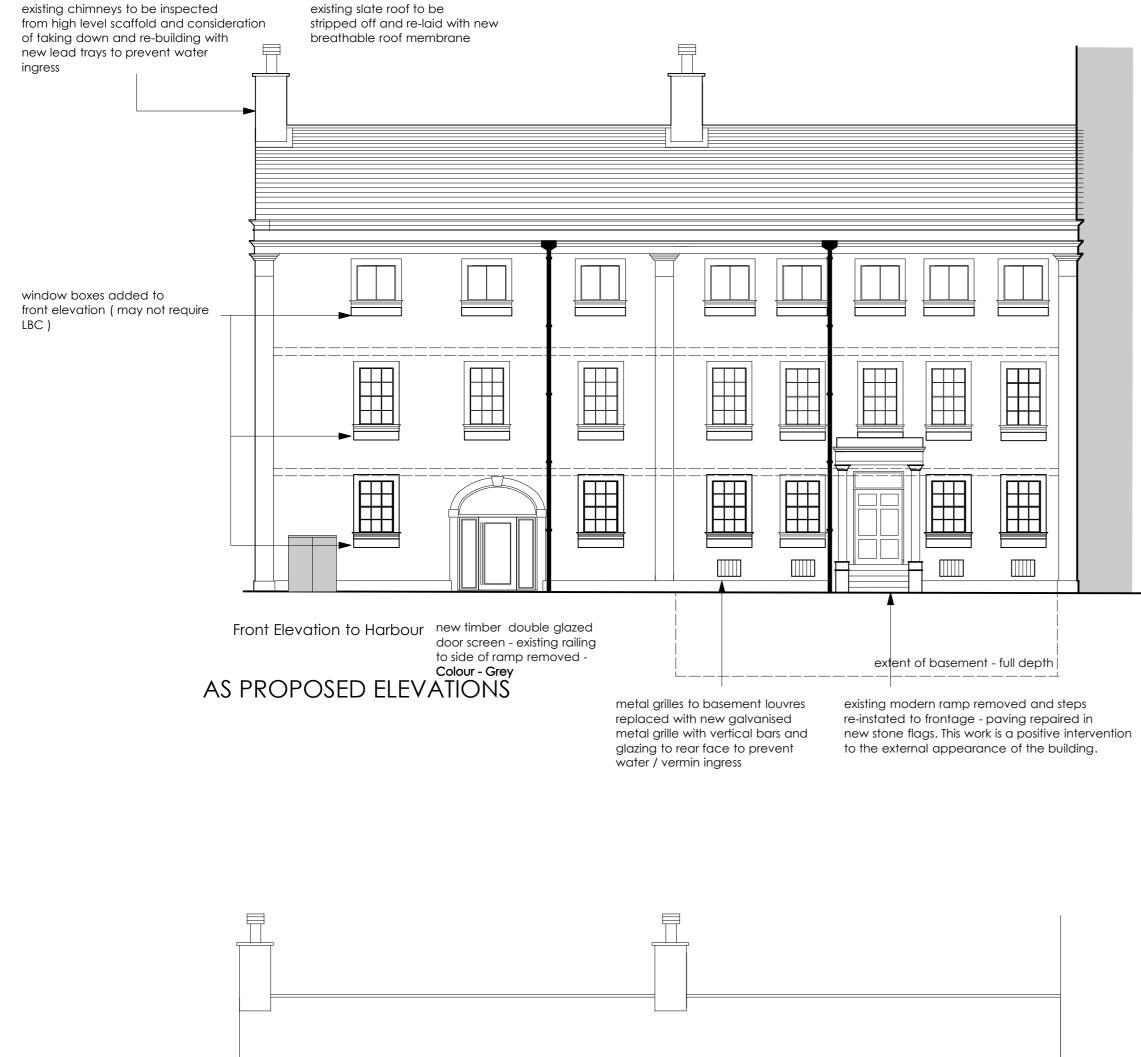
removed and existing wall

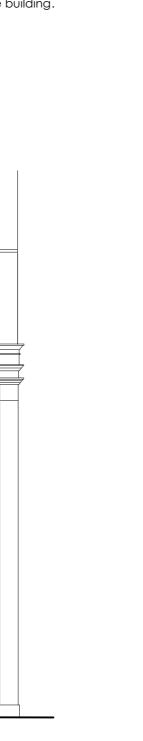
built up in new cavity wall

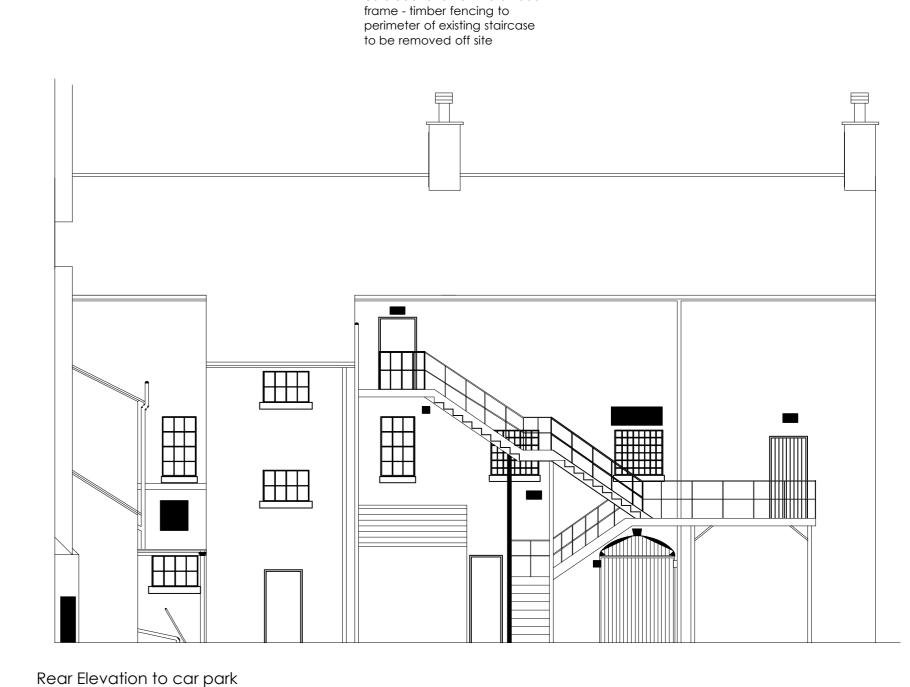
blockwork

existing flat roof removed and

Existing Gable Elevation - (Fire Escape stair omitted for clarity)







existing flat roof removed and walls extended up in new blockwork with rendered walls - sandstone coping

glass screen to wall top

new timber louvre

existing door replaced with new hardwood painted 6 panel solid core door and new hardwood

bin store door

400 x 50mm to wall head and toughened

new sw timber sliding sash

cedar timber screening to form storage 19 x 100mm wide

framework

existing steel staircase removed due

first floor only. Stair spindles in 20mm square bar

with flat top -50mm wide semi-round hand rail

to be removed and wall patch repaired.

to decay and replaced with single

flight galvanised steel staircase to

Existing fixings into the building

boarding onto galvanised steel

window to match window below

AS EXISTING ELEVATIONS

Front Elevation to Harbour

Rev: F 22/05/22 -rooflights moved to rear roof pitch

E - greenswallow@btinternet.com

Swallow Barn, Blindcrake, Cumbria, CA13 0QP

M - 07970 964184