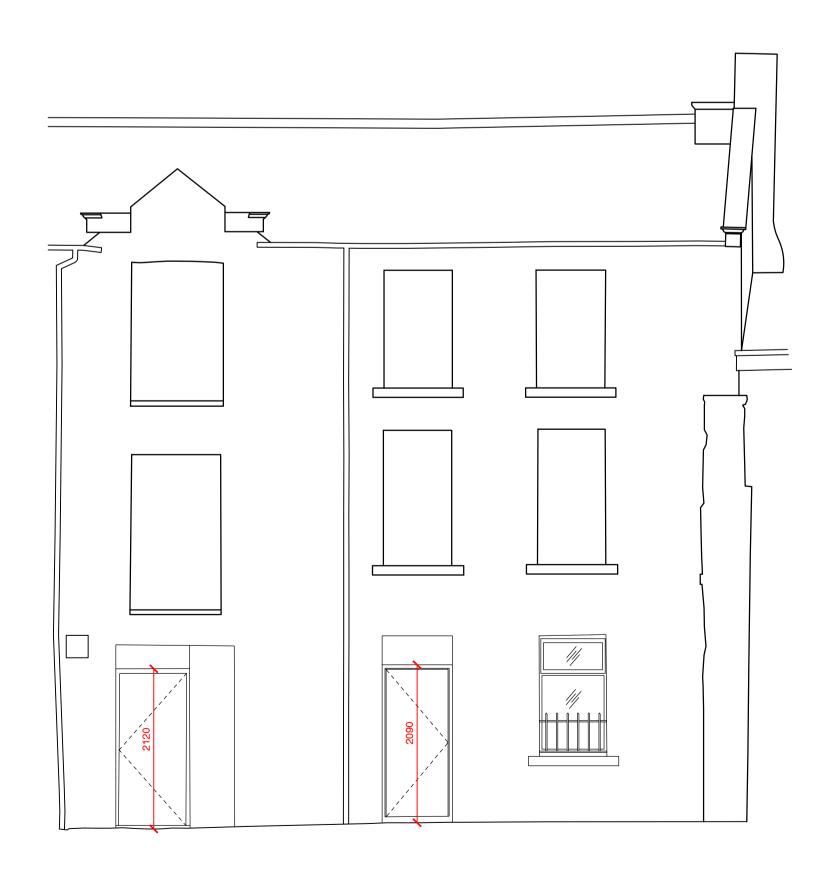
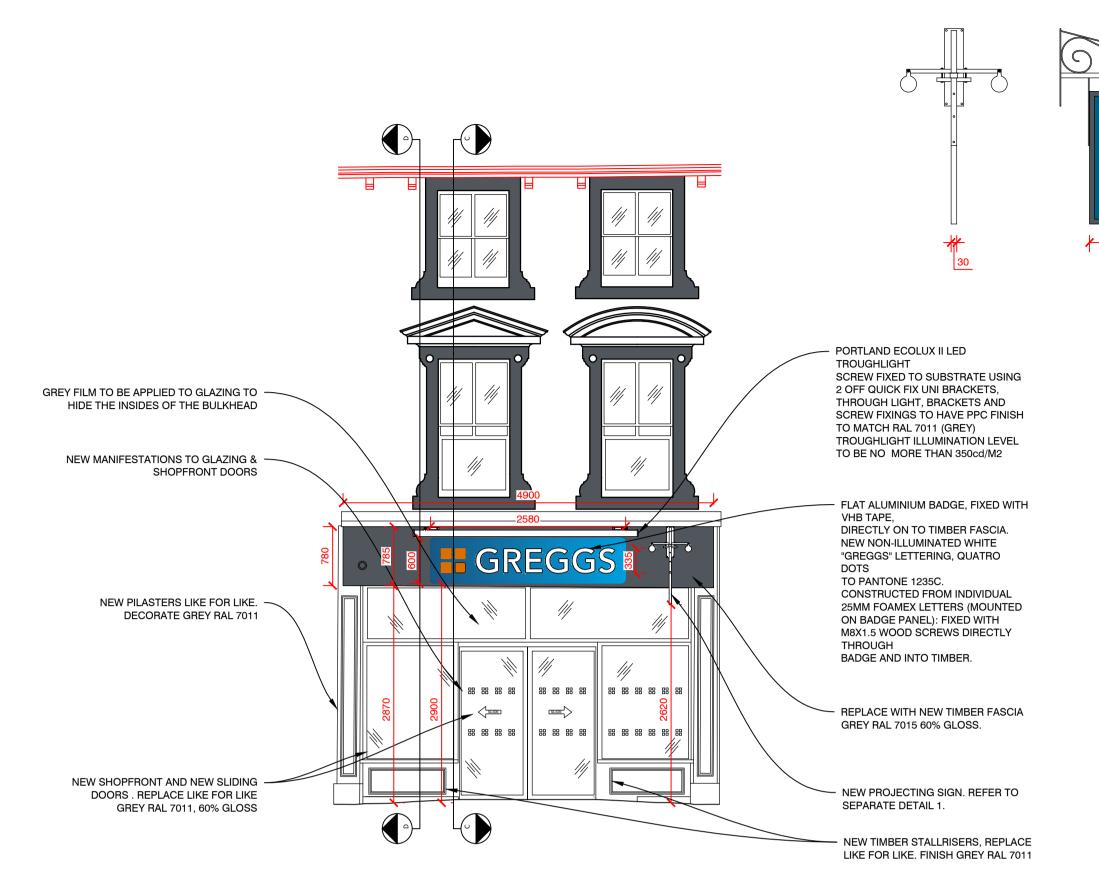


EXISTING FRONT ELEVATION A-A (1:50)



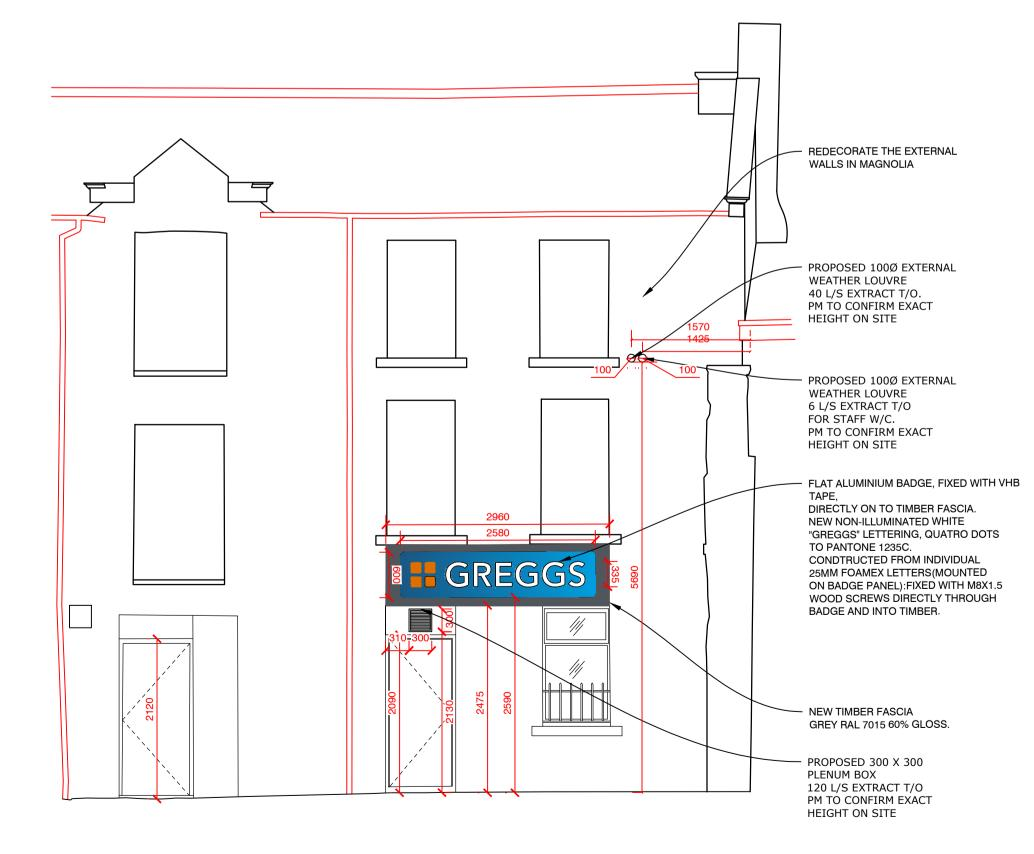
EXISTING REAR ELEVATION B-B (1:50)



PROJECTION SIGN DETAIL '1' (1:20).

EXTERNALLY ILLUMINATED MILD STEEL
PROJECTING SIGN BRACKET, WITH DOUBLE
SIDED ALUMINIUM SIGNAGE PANEL. BRACKET
FINISHED GREY, REF; RAL 7015. SIGNAGE PANEL
BORDER GREY, REF RAL 7015. CENTER PANEL
BLUE, REF RAL 5019 WITH 65% HORIZONTAL
GRADIENT TO PANTONE PROCESSED CYAN.
WHITE 'GREGGS' LETTERING & ORANGE
QUATTRO DOTS TO PANTONE 1235C.

PROPOSED FRONT ELEVATION A-A (1:50)



PROPOSED REAR ELEVATION B-B (1:50)

В	ADDED PROJECTION SIGN DETAIL		23.04.25	SJ
Α	AMENDED VENTS TO HVAC SPECIALIST DESIGN		10.04.25	SJ
REV	DESCRIPTION	N	DATE	NAM
	# GRI	EG	GS	
GOS GOS NEW NE1	GGS PIC (NORTH) SFORTH PARK BAKER SFORTH PARK WAY, LO VCASTLE UPON TYNE 2 8EF (0191) 284 1411		TON	
S1	p S Number & Name 256 WHITEHAVEN			
Title EX	ISTING & PROPOSED	ELEVAT	IONS	
52 WI	Address MARKET PLACE, HITEHAVEN, 128 7JB			
	9		ross Sales Area N/A	
	ving No. H/ S1256/11			Rev. B
Date	28.02.25	Scale 1:	50 (② A1
Drav	wn by Scale Bar			

0 500 1000 1500 2000 2500mm

SCALE 1:50

Issued

23-Apr-25