DRAWING IN PROGRESS - UNAPPROVED FOR CHECKING PURPOSES ONLY - NOT TO BE USED FOR MANUFACTURING OR INSTALLATION



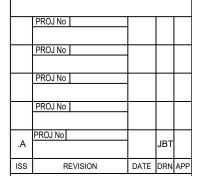
2010 Arqiva o part of this publication may

All rights reserved. No part of this publication may be reproduced, stored a retrieval system or transmitted in any form or by any means (Electronic Mechanical, Photocopying, Recording or otherwise), without the prior written consent of the Company.

NOTE

BASED UPON ORDNANCE SURVEY DIGITAL DATA WITH THE PERMISSION OF THE CONTROLLER OF HER MAJESTY'S STATIONARY OFFICE, © CROWN COPYRIGHT. LICENCE NO. 100038864

O.S. LANDRANGER MAP No. 89



arqıva

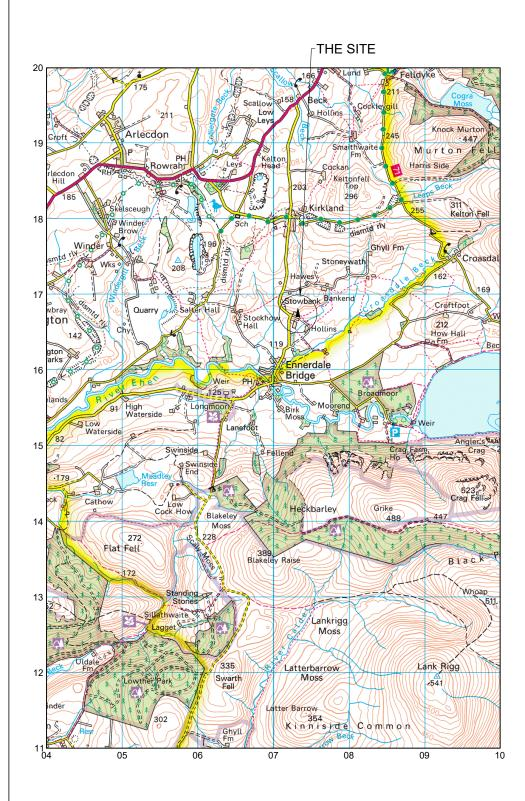
Crawley Court, Winchester, Hampshire, SO21 2QA Tel. 01962 823434, Fax. 01962 822378

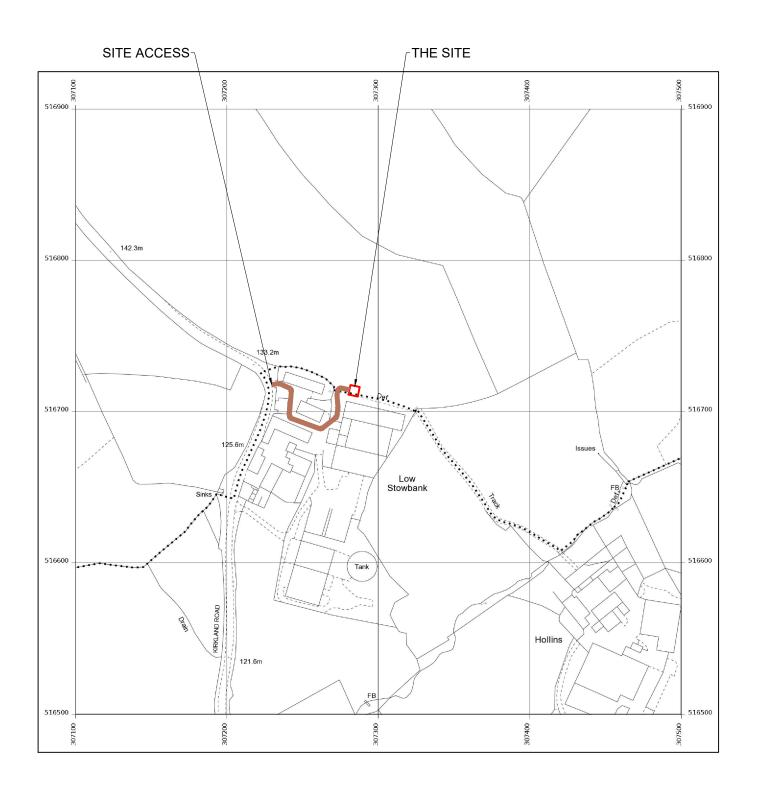
SITE No 306221
ENNERDALE LOW STOWBANK
GW WHITEFIELD AND SONS FARM
LOW STOWBANK, ENNERDALE
CLEATOR
CUMBRIA

CA23 3AL NGR NY 07277 16689 OS GRID 307277 516689

LOCATION PLAN

SCALE SEE DRAWING			
DRAWN	JBT	17/03/22	
APPROVED			
DRG No.	Sheet	1 of 1	Rev
306221-00-004-ML001			.A





LOCATION PLAN SCALE 1:50,000 LOCATION PLAN SCALE 1:2500