

Front Elevation

1:100



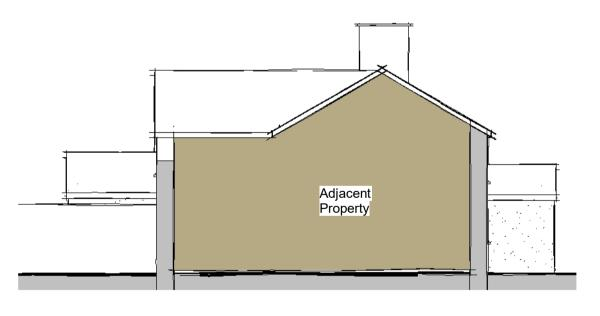
Rear Elevation

1:100



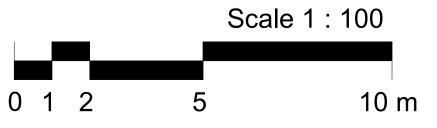
Side Elevation 01

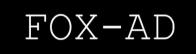
1:100



Side Elevation 02

1:100





NOTE:

DRAWING MAYBE SCALED FOR PLANNING PURPOSES

© FOX ARCHITECTURAL DESIGN LTD

MICHAEL PARKINSON

Project:

STOUB DUB FARM - HAVERIGG - MILLOM

ELEVATIONS AS EXISTING

1:100at A3

DECEMBER 2023

Status: PLANNING

Drawing Reference:

23-40-P-03