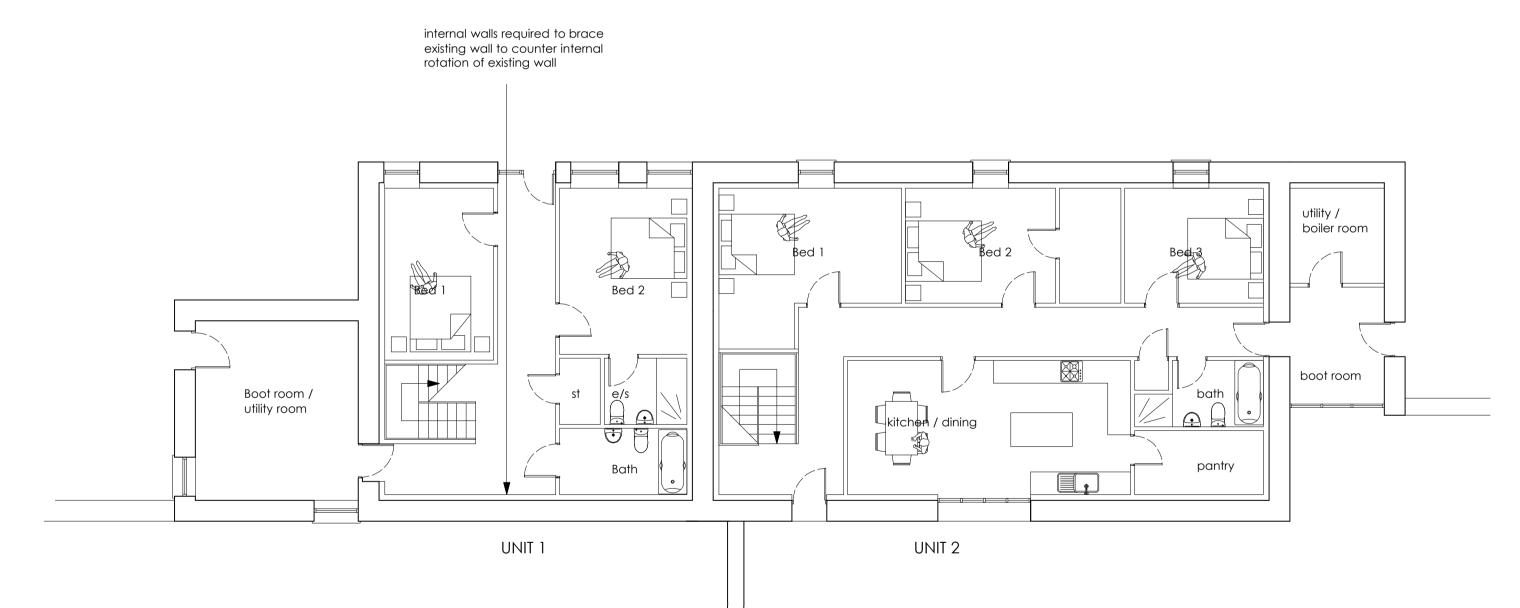
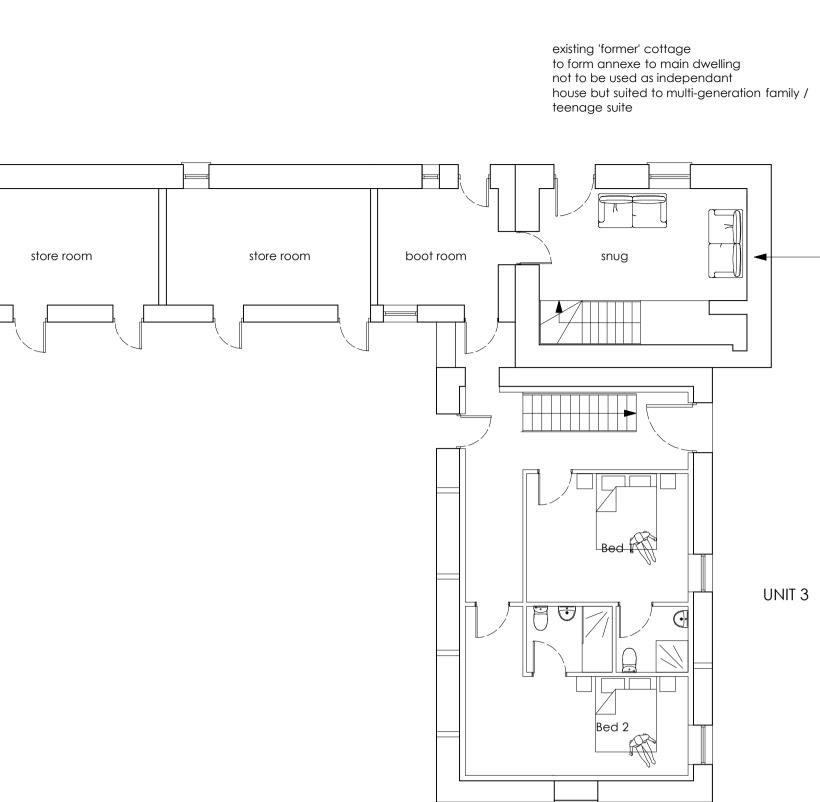
0m 1.0m 2.0m 3.0m 4.0m 5.0m 6.0m 7.0m 8.0m 9.0m 10.0m Scale Bar 1 : 100

_____.

GROUND FLOOR PLAN





house but suited to multi-generation family /

localised repairs to stonework - existing fireplace mantle to be replaced with new sandstone

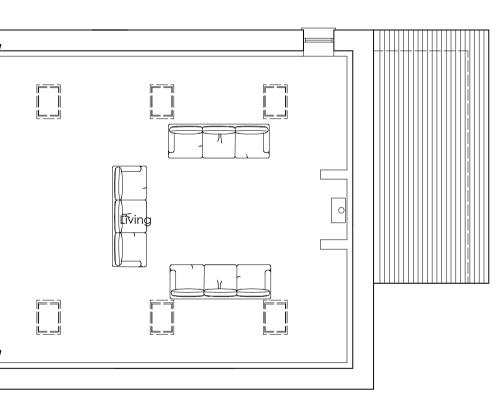
external walls to form restraint to existing floors Dining ∟___ Kit Home Office \square പ്പാ Liv U

FIRST FLOOR PLAN

WORKS SUBJECT TO RECOMMENDATIONS IN TWEDDELL & SLATER STRUCTURAL ASSESSMENT dated 17/08/20

new first floor timber joists and strapped to external walls Red ? Living obscure glazing Level 4 Dining ×× Kitchen L __ -

new timber floors restraints strapped to



Rev : C -16/06/22 - amendments to suit planning officer comments regarding window openings lssue -

FOR PLANNING

Client -

Mr P Baldotto

Project -

Proposed Barn Conversions Location / Postcode / what3words

Townhead , Nethertown, CA22 2UH commit.ketchup.unlucky



Swallow Barn, Blindcrake, Cumbria, CA13 0QP ALL DIMENSIONS TO BE CHECKED ON SITE FIGURED DIMENSIONS TO BE TAKEN IN PREFERENCE to scaled dimensions copyright Green Swallow North Limited