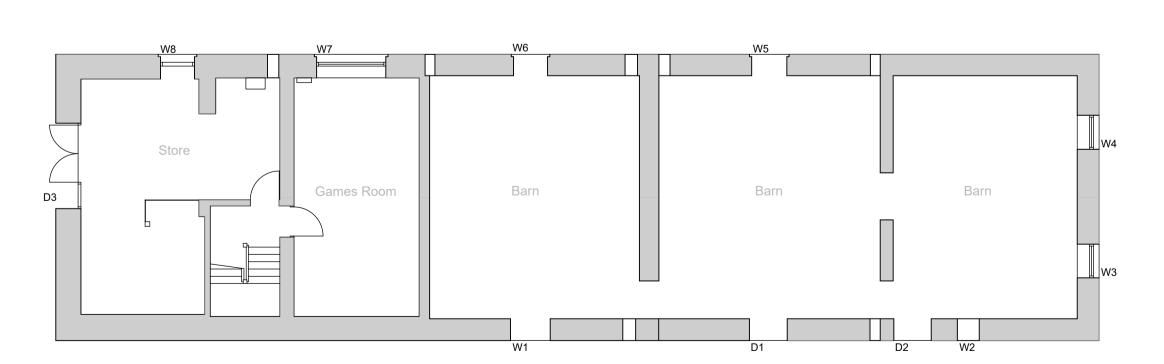
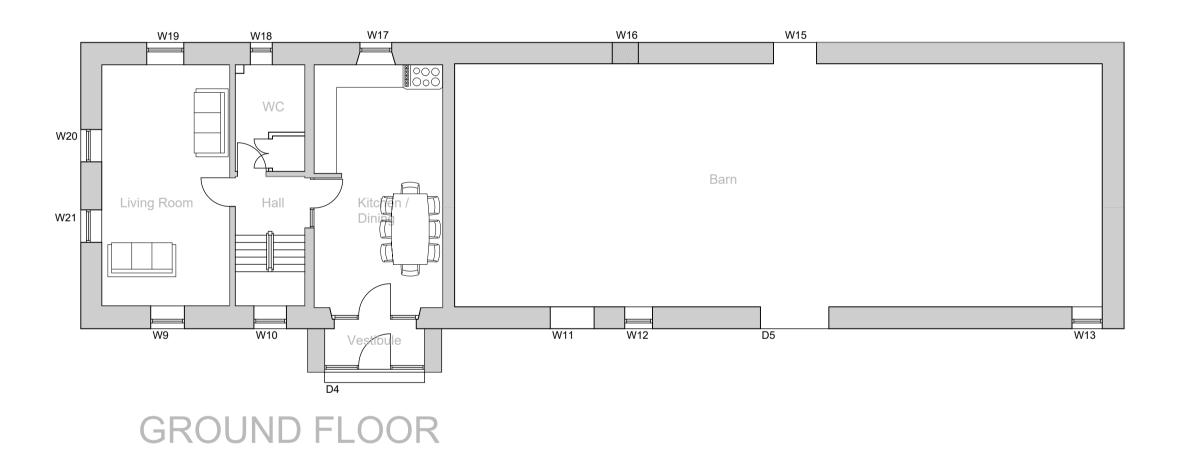
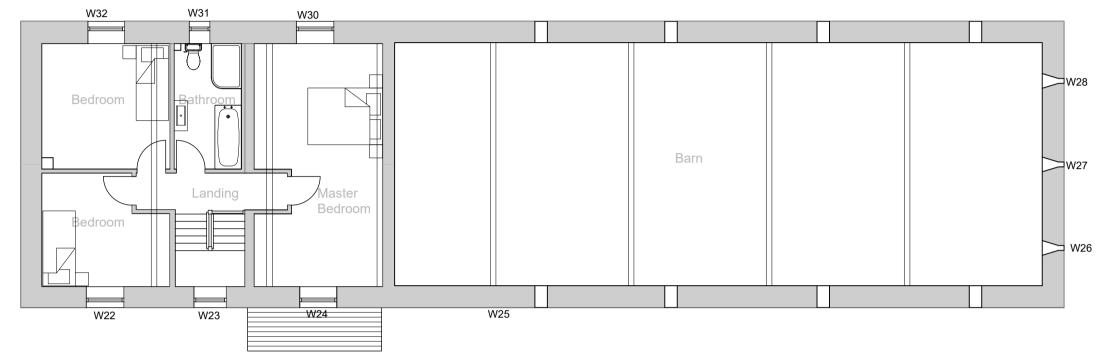
LOWER FLOOR



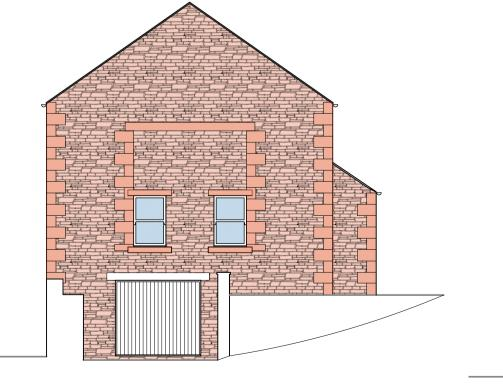


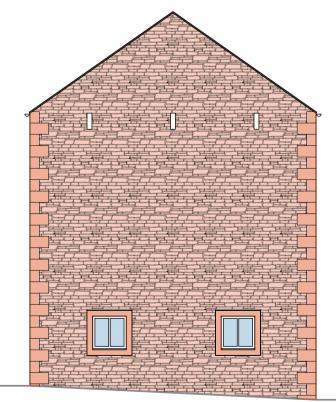
FIRST FLOOR



SOUTH ELEVATION

NORTH ELEVATION





WEST ELEVATION



EAST ELEVATION



NOTES AND AMENDMENTS

This drawing is copyright \mathbb{O} . Figured dimensions are to be followed in preference to scaled dimensions and particulars are to be taken from the actual work where possible. Any discrepancy must be reported to the architect immediately and before proceeding.

REVISIONS Rev Description

Drawn Date



Solway House Business Centre,t01228 510616Parkhouse Road,eadmin@ashwooddesign.co.ukCarlislewwww.ashwooddesign.co.uk Carlisle CA6 4BY

Purpose:

Planning

Client: Mr & Mrs Douglas Orchard Brow Barn

Title: As Existing

Scale: 1/100	Sheet Size: A1	Drawn: db	Date: 10-22
Project No:	Drawing No:		Revision:
1903	001		а